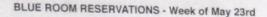
Crestron Room Scheduling



More than booking a room. A platform for increasing productivity and optimizing meeting space.







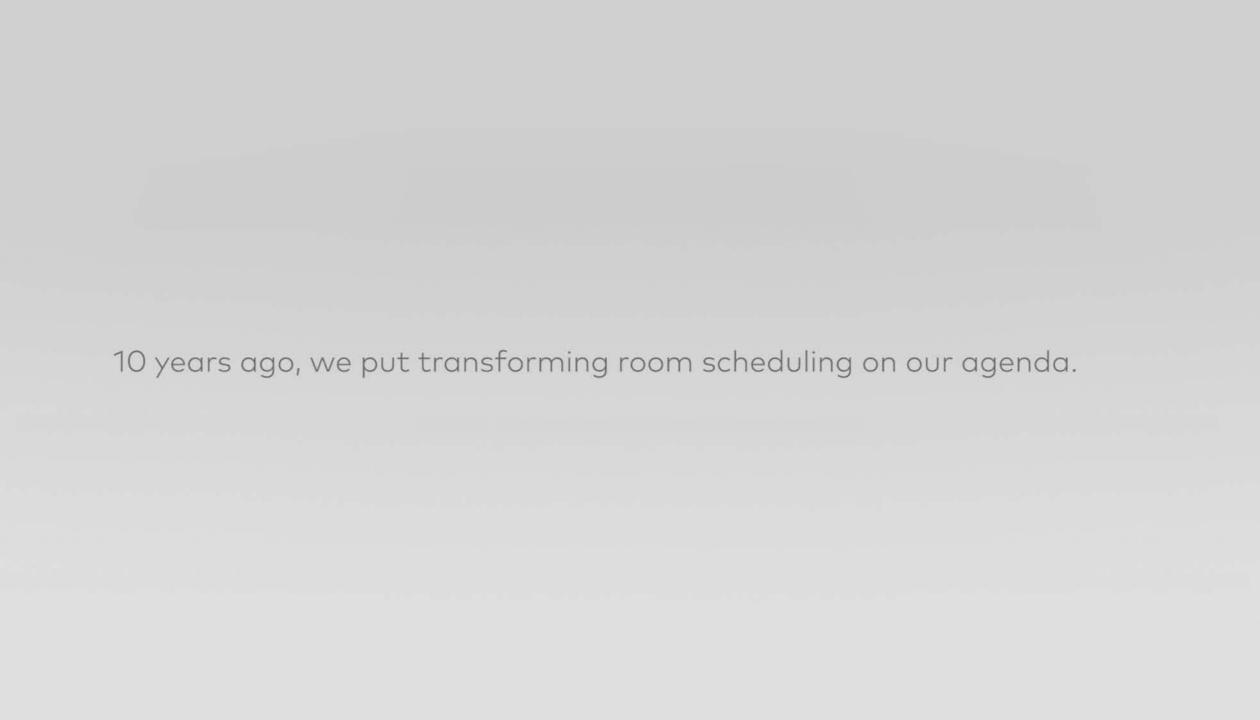
*If your reserved room is occupied, you may politely ask inhabitants to vacate.

	Monday, May 23	
10-11	Athlinks	
	Tuesday, May 24	
3:30-9:00am	Integrum - DLC standup	
	Wednesday, May 25	
8:30-9:00am	Integrum - DLC standup	
	Thursday, May 26	
8:30-9:00am	Integrum - DLC standup	

	Friday, May 27
8:30-9:00am	Integrum - DLC standup

Still see these outside your meeting rooms?

There's a better way.



Connecting People, Space, and Technology

Crestron's Room Scheduling

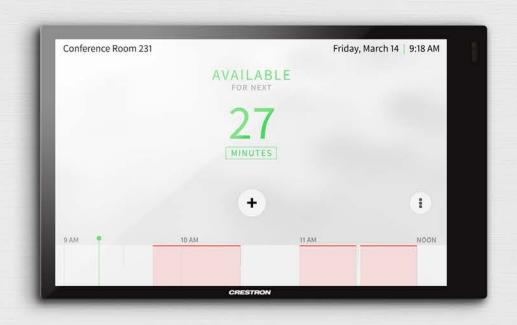
One complete platform designed to:

- Make it simple to locate the right spaces
- Display real-time room information right at the door
- Manage the flow of people and ideas, keeping organizations moving smoothly and smartly





Crestron Room Scheduling



Why now? What are the trends leading us to this point and time. What's the data say?



Employees will have more choice in where and when they work

300 Anticipating more choice



Workplace transformation is trending towards more shared collaborative space

Anticipating a more shared environment



Flexibility is desired in order to plan for uncertainty

50 Anticipating more use of flexible space



























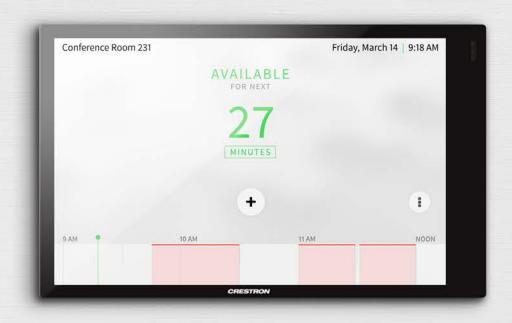








Crestron Room Scheduling



What makes Crestron unique? Why not just another tablet?











Crestron Room Scheduling



How do I solve the complexity? **Simply**.



Crestron offers everything you need to make the most out of your Room Scheduling platform. With touch panels, mounts and indicators designed to meet any demand and match any design.

Simplify the Process of Finding Spaces










ON AN APP DOWN THE HALL FROM THE SCREEN IN THE ROOM



Choose the Right Application

Direct connect or native partner software – TSS can do it all! Choose the best hardware and run your preferred software experience, with the flexibility to change in the future



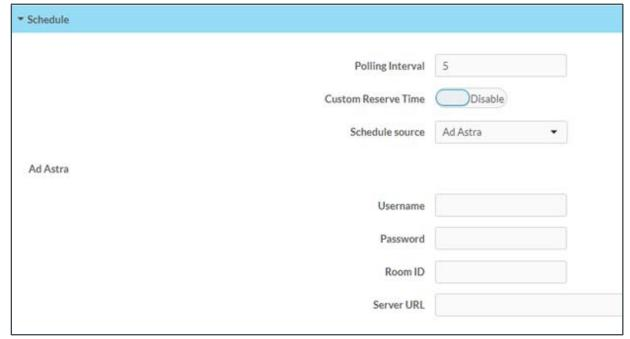




Easy End-User Setup

Streamline installation, management and monitoring – securely and at scale

- Web-based setup, no programming required
- Provisioned and managed through Crestron XiO Cloud[®]
- Enterprise-grade security
 - Supports 802.1x authentication, TLS, FIPS-140-2, SSH, and SFTP
- PoE+ for single cable deployment



WEB BROWSER SET-UP PAGE



On-Screen Information

Day at a Glance
See the full schedule
for the day

Meeting Information
Immediately see if a
room is available and
for how long



Easy to Customize – Branding/Signage

Logos can be placed on the touch screen to reinforce branding

Change colors and positions using just a few lines of standard CSS



Static backgrounds and video loops can be set while in use or as a screensaver

HTML5 support makes it easy to customize UI to promote school branding



Scheduling Panel Customization Ideas

- Show custom images to:
 - Reflect current digital signage
 - Support corporate branding
 - Welcome guests
- Show contact information for scheduling this specific room
- Room change information
- Show digital signage through Appspace[®]






Easy to Deploy, Maintain, and Support

Crestron provides central management tools via the web interface or a cloud service that makes it easy and simple to configure, deploy and manage the scheduling platform.

- Browser-based web interface or cloud service
- Zero-touch deployment
- Policy-based configuration
- Remote control for Help Desk and Support
- Switch to a new scheduling provider within Crestron's ecosystem of partners





Touch Screen Deployment and Management – At Scale





Crestron XiO Cloud[®] cloud-based management platform enables:

- Remote access and control of any touch screen
 - White-glove support worldwide
- Mass deployment and management
 - Settings configuration
 - Device status
 - Firmware and software updates
- Insight and analytics
 - Device and room usage
 - Support in technology planning and investment



Gather Intelligence, Reallocate Spaces, Drive Increased Productivity



Crestron XiO Cloud management platform offers interactive dashboards with real-world usage data.

- Occupancy sensors set the stage for optimizing investments in space and technology
- Gain insights into room usage and density while also automatically releasing booked rooms back into inventory
- Intelligence with no programming necessary



End-to-end Digital Workplace Experience



TSS-7/10
Scheduling Touch
Screens in 7" and 10"



Crestron Flex
Complete Teams Rooms
System Offerings

Meeting Rooms



Occupancy Sensors
In-room sensing via
PoE Occupancy Sensor



XiO Cloud

Deploy, Manage, Monitor, Analyze

Cloud Management



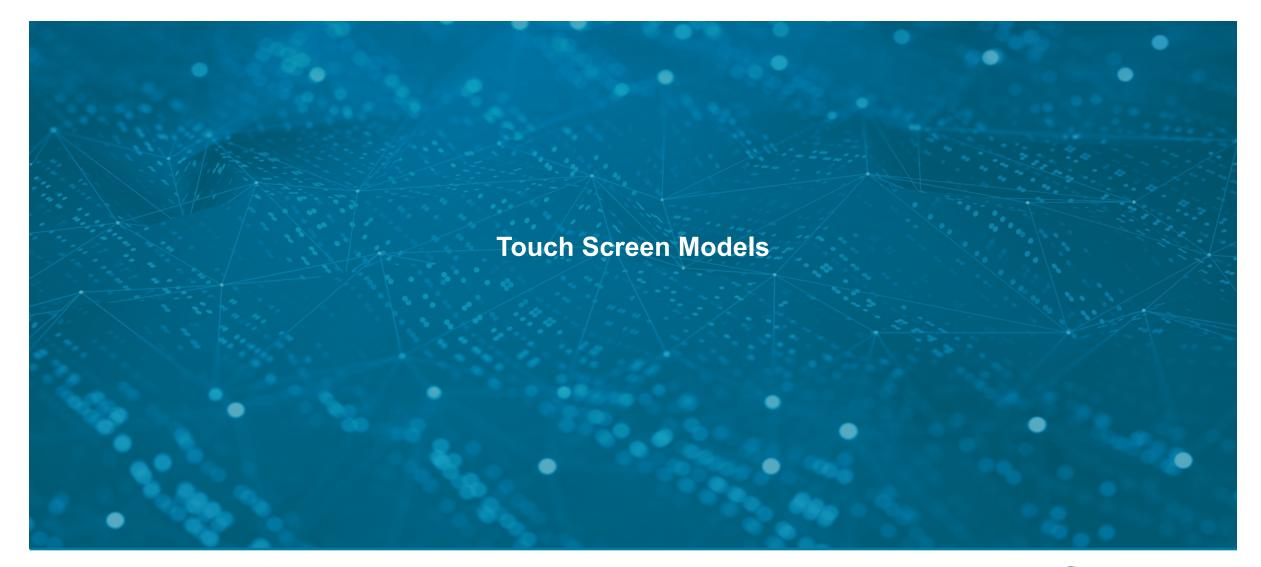
Technical Information

- Add custom images/videos:
 - Paste the URL of the image into the touch screen setup page
- Multiple images/URLs can be displayed like a slide show
- Most touch screens mount in a double-gang back box

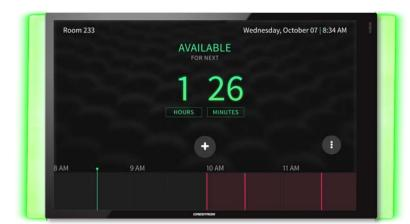




Crestron Room Scheduling



Scheduling Options, the Right Size for Every Space



10" Scheduling



7" Scheduling



5" Scheduling¹



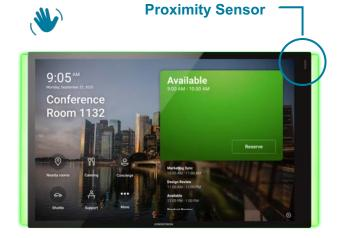
5" Scheduling (Portrait)¹

Partner Applications

Crestron Direct Connect



Design That Delivers Responsive, Dynamic, and Intuitive Control











Key features

- Proximity sensor detects motion and awakens the screen upon approach
- Enlarged display surface, higher resolution: H.265
- Wi-Fi® capabilities and PoE+ installation for maximum flexibility and convenience
- Built-in Bluetooth[®] beacon enables Crestron One[™] room control from mobile devices
- Auto brightness: Day and Night mode
- Soft programmable virtual buttons
- Customizable screen saver (videos and images)
- Custom designs with HTML5 or Smart Graphics
- Enterprise-grade security: 802.1x, TLS, FIPS-140-2, SSH, SFTP



Room Scheduling Touch Screens: 7" and 10"

- Mounts into a double-gang back box
- Proximity motion detection within 4' range
- Bluetooth[™] and Wi-Fi[®] capabilities
- Models: Available in black or white
 - **7**
 - TSS-770-B-S (black)
 - TSS-770-W-S (white)
 - **10**"
 - TSS-1070-B-S (black)
 - TSS-1070-W-S (white)











Room Scheduling Touch Screens: 5"

Models:

- Landscape:
 - TSW-570P-B-S (black)
 - TSW-570P-W-S (white)
- Portrait:
 - TSW-570P-B-S (black)
 - TSW-570P-W-S (white)









Crestron Room Scheduling



Easily See Which Rooms Are in Use







Accessories: Room Availability Indicators

Customizable room status indicators makes it easy to find rooms

Connect via USB to any Crestron room scheduling touch screen

Light Bar For 7" & 10"



Touch screen mounted

Room Availability
Status Indicator



Wall mounted

Room Availability Hallway Sign



Wall mounted

Room Availability Hallway Sign



Ceiling mounted



Simple USB Connectivity





LED Light Bar

- Turns red or green based on room availability
- Attaches via USB to the touch screen
- Models:
 - For 7"Touch Screens

<u>TSW-770-LB-B-S</u> | <u>TSW-770-LB-W-S</u>

■ For 10" Touch Screens

TSW-1070-LB-B-S | TSW-1070-LB-W-S





Low Profile LED Indicator

- Turns red or green based on room availability
- Attaches via USB to the touch screen
- Model:
 - SIW-100





Engravable LED Indicator – Wall Mount

Turns red or green based on room availability

Attaches via USB to the touch screen

Can be engraved with custom images/logos or text

- Models:
 - SSW-102
 - SSW-102-EL (Enhanced Legibility)





Engravable LED Indicator – Ceiling Mount

Turns red or green based on room availability

Attaches via USB to the touch screen

Can be engraved with custom images/logos or text

- Models:
 - SSC-102
 - SSC-102-EL (Enhanced Legibility)





Crestron Room Scheduling



Accessories: Mounting Options

Meet any physical installation

Standard 2-gang



For 5", 7" and 10"

(Default with each touch screen)

Mullion Mount




For 7" and 10"

Multi-surface Mount



For 7" and 10"

Rack Mount




For 5", 7" and 10"



Mounting Options: Mullion Mounts

- Aluminum mullion mount for interior glass walls, windows, or partitions
- Run network cable down through the aluminum mullion to the touch screen
- 7" and 10" Models, available in black or white
 - TSW-770/1070-MUMK-B (black)
 - TSW-770/1070-MUNMK-W (white)











Mounting Options: 7" and 10" Multi-Surface Mounts

- Surface mount for any wall or glass mount surface
- Available in white or black
 - TSW-1070/770-MSMK-B-S (black)
 - TSW-1070/770-MSMK-W-S (white)









Mounting Options: Angled Multi-Surface Mount for 7" and 10"

- Surface mount for any wall or glass mount surface
- Available in white or black
 - TSW-770/1070-MSMK-ANG-B-S (black)
 - TSW-770/1070-MSMK-ANG-W-S (white)







Crestron Room Scheduling



Recap

- Room scheduling touch screens make your rooms easier to find!
- Branding and advertising opportunities outside of rooms
- Easy to install and deploy
- Secure network device
- Multiple sizes available
- Multiple LED indicators available
- Multiple mountings available





Optimize Your In-Room Experience

Display scheduling information on-screen with Crestron AirMedia® 2.0 wireless technology

- Combine scheduling with wireless presentation
- Choose the right hardware:
 - AirMedia 2.0 presentation systems
 - Crestron Mercury®
 - DMPS3 Series







Optimize the Meeting Experience

- Dynamic content gives you endless flexibility
- AirMedia 2.0 technology supports Appspace software






SAPPSPACE



Go Beyond the Conference Room

Open spaces

- Add presentation, digital signage, and scheduling capabilities to all open spaces
- AirMedia wireless presentation systems optimize open spaces for collaboration





Go Beyond the Conference Room

Non-reservable spaces

- Some meeting spaces are not scheduled; indicators make them easy to find
- Indicator combined with an occupancy sensor
- Add an AirMedia wireless presentation system or Crestron Mercury inside the room





